DEVELOPMENT OF ASEAN ROAD SAFETY ENGINEERING GUIDELINE

ROAD SAFETY STATUS BASED ON WHO REPORT





GLOBAL STATUS REPORT ON ROAD SAFETY 2018



- Published by World Health Organisation (WHO) in 2018 using 2016 data
- data collected from the self-administered surveys for which responses were received from 175 Member States
- 1.35 million deaths each year
- 8th leading cause of death for people of all ages
- #1 cause of death for children and young adults 5 29 years of age

Malaysia

Population: 31 187 264 | Income group: Middle | Gross national income per capita: US\$ 9 850



Lead agency Road S	Safely Department, Ministry of Transport
Funded in national budget	Yes
National road safety strategy	Yes
Funding to implement strategy	Partially funded
Fatality reduction target	50% (2014-2020)
SAFER ROADS AND MOBILIT	Υ
Audits or star rating required for new road Infrastructure	Yes
Design standards for the safety of pedestrians cyclists	s/ Yes
Inspections / star rating of existing roads	Yes
Investments to upgrade high risk locations	Yes
Policies & Investment in urban public transpo	rt Yes
SAFER VEHICLES	
Total registered vehicles for 2016	27 613 120
Cars and 4-wheeled light vehicles	13 123 638
Motorized 2- and 3-wheelers	12 677 041
Heavy trucks	1 191 310
Buses	59 977
Other	561 154
Pehicle standards applied (UNECEWP.29)	
Frontal Impact standard	Yes
Electronic stability control	Yes
Pedestrian protection	Yes
Motorcycle anti-lock braking system	No
POST-CRASH CARE	
National emergency care access number	National, single number
Trauma registry	None
Formal certification for prehospital providers	Yes
National assessment of emergency care syste	ms No
DATA	
Reported road traffic fatalities (2016)	7 152° (87% M, 13% F)
WHO estimated road traffic fatalities (2016)	7 374 (95% CI 6 482 - 8 266)
WHO estimated rate per 100 000 population (2	(016) 23.6

SAFER ROAD USERS	
National speed limit law	Yes ^a
Max urban speed limit	90 km/h
Max rural speed limit	90 km/h
Max motorway speed limit	110 km/h
Local authorities can modify limits	Yes
Enforcement	012345 (6) 78910
Predominant type of enforcement	Manual
National drink-driving law	Yes
BAC limit – general population	s 0.08 g/dl
BAC limit – young or novice drivers	s 0.08 g/dl
Random breath testing carried out	Yes
Testing carried out in case of fatal crash	All drivers tested
Enforcement	0123 (\$ 5678910
% road traffic deaths involving alcohol	<1%
National motorcycle helmet law	Yes
Applies to drivers and passengers	Yes
Helmet fastening required	Yes
Helmet standard referred to and/or specified	Yes
Children passengers on motorcycles	Not restricted
Enforcement	01234567 @ 910
Helmet wearing rate	91% Drivers*, 87% Passengers*
National seat-belt law	Yes
Applies to front and rear seat occupants	No
Enforcement	0123 4 5678910
Seat-belt wearing rate	74% Front seats!, 10% Rear seats!
National child restraint law	No
Children seated in front seat	Not restricted
Child restraint required	_
Child restraint standard referred to and/or specif	led –
Enforcement	_
% children using child restraints	_
National law on mobile phone use while driving	Yes
Ban on hand-held mobile phone use	Yes
Ban on hands-free mobile phone use	No
National drug-driving law	No
Speed limit set per vehicle and road type with a maximum sp highways and 90 km/h on other roads Lesistation requires orobable cause to lest drivers or commis	

- regressy actor or with the content bases.

 Legistation regimes probable cause to less drivers or commission of a traffic offence

 270 fs, the Reyal Madapus Police

 270 fs, Madapus Institute of Read Safety Research (MROS)

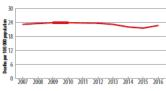
 2015, Madapus Institute of Read Safety Research (MROS)

Deaths by road user category





Trends in reported road traffic deaths



Source: The Royal Malaysia Police

187

Cambodia

Population: 15 762 370 | Income group: Middle | Gross national income per capita: US\$ 1 140

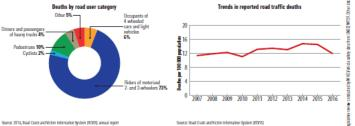
Lead agency N	lational Road Safety Committee (NRSC
Funded in national budget	Ye
National road safety strategy	Ye
Funding to implement strategy	Partially funde
Fatality reduction target	50% (2011-2020
SAFER ROADS AND MOBILITY	
Audits or star rating required for new road infrastructure	Ye
Design standards for the safety of pedestrians a cyclists	N
inspections / star rating of existing roads	Ye
Investments to upgrade high risk locations	Ye
Policies & Investment in urban public transport	N
SAFER VEHICLES	
Total registered vehicles for 2016	3 751 71
Cars and 4-wheeled light vehicles	97 23
Motorized 2- and 3-wheelers	2 714 19
Heavy trucks	57 32
Buses	5 97
Other	876 99
Vehicle standards applied (UNECEWP.29)	
Frontal Impact standard	N
Electronic stability control	N
Pedestrian protection	N
Motorcycle anti-lock braking system	N
POST-CRASH CARE	
National emergency care access number	National, multiple number
Trauma registry	Nationa
Formal certification for prehospital providers	N
National assessment of emergency care system	IS N
DATA	
Reported road traffic fatalities (2016)	1 852° (80% M, 20% F
WHO estimated road traffic fatalities (2016)	2 803 (95% CI 2 381 - 3 226
WHO estimated rate per 100 000 population (20	16) 17.



³ 2016, Road Crash and Victim Information System (RCVIS)
2016, Cambodia Helmet Vaccine Initiative (Percentages are for day- and night-time observations,



SAFER ROAD USERS



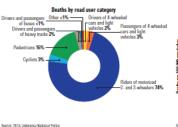
Indonesia


Population: 261 115 456 | Income group: Middle | Gross national income per capita: US\$ 3 400



	inning Algency (Badan Perencanaan Imbangunan Nasional – BAPPENAS)
Funded in national budget	Yes
National road safety strategy	Yes
Funding to implement strategy	Partially funded
Fatality reduction target	50% (2011-2020)
SAFER ROADS AND MOBILITY	
Audits or star rating required for new road infrastructure	Yes
Design standards for the safety of pedestrians / cyclists	Yes
Inspections / star rating of existing roads	Yes
Investments to upgrade high risk locations	Yes
Policies & Investment in urban public transport	Yes
SAFER VEHICLES	
Total registered vehicles for 2016	128 398 594
Cars and 4-wheeled light vehicles	_
Motorized 2- and 3-wheelers	-
Heavy trucks	-
Buses	-
Other	-
Vehicle standards applied (UNECEW P.29)	
Frontal Impact standard	N
Electronic stability control	N
Pedestrian protection	N
Motorcycle anti-lock braking system	N
POST-CRASH CARE	
National emergency care access number	Partial coverage
Trauma registry	None
Formal certification for prehospital providers	Yes
National assessment of emergency care systems	N
DATA	
Reported road traffic fatalities (2016)	31 282° (76% M, 22% F
WHO estimated road traffic fatalities (2016)	31 726 (95% CI 27 277 - 36
	176
WHO estimated rate per 100 000 population (2016)	12.2







163

	Cambodia	Philippines	Indonesia	Malaysia
Population:	15 762 370	103 320 224	261 115 456	31 187 264
Income group:	Middle	Middle	Middle	Middle
Gross national income per capita:	US\$ 1 140	US\$ 3 580	US\$ 3 400	9 850

	Myanmar	Singapore	Thailand	Viet Nam
Population:	52 885 224	5 622 455	68 863 512	94 569 072
Income group:	Middle	High	Middle	Middle
Gross national income per capita:	US\$ 1 190 a	US\$ 51 880	US\$ 5 640	US\$ 2 050

	Lao
Population:	6 758 353
Income group:	Middle
Gross national income per capita:	US\$ 2 150

INSTITUTIONAL FRAMEWORK	Cambodia	Philippines	Indonesia	Malaysia
			National Planning Agency	
			(Badan Perencanaan	
	National Road Safety	Department of	Pembangunan Nasional -	Road Safety Department,
Lead agency	Committee (NRSC	Transportation (DOTr)	BAPPENAS)	Ministry of Transport
Funded in national budget	Yes	Yes	Yes	Yes
National road safety strategy	Yes	Yes	Yes	Yes
Funding to implement strategy	Partially funded	Fully funded	Partially funded	Partially funded
Fatality reduction target	50% (2011-2020)	50% (2011-2020)	50% (2011-2020)	50% (2014-2020)

	Myanmar	Singapore	Thailand	Viet Nam
	National Road Safety Council (NRSC),		Department of Disaster	
	Ministry of Transport and	Traffic Police & Land	Prevention and Mitigation,	National Traffic Safety
Lead agency	Communications	Transport Authority	Ministry of Interior	Committee (NTSC)
Funded in national budget	No	Yes	Yes	Yes
National road safety				
strategy	Yes	Yes	Yes	Yes
Funding to implement				
strategy	Not funded	Partially funded	Partially funded	Partially funded
			≤ 10 deaths per 100 000	
Fatality reduction target	50% (2011-2020)	_	population (2010-2020)	5-10% annually (20122020)

	Lao
	National Road Safety
Lead agency	Committee (NRSC)
Funded in national budget	Yes
National road safety strategy	Yes
Funding to implement strategy	Partially funded
Fatality reduction target	50% (2011-2020)

SAFER ROADS AND MOBILITY	Cambodia	Philippines	Indonesia	Malaysia
Audits or star rating required for new road				
infrastructure	Yes	Yes	Yes	Yes
Design standards for the safety of pedestrians /				
cyclists	No	Partial	Yes	Yes
Inspections / star rating of existing roads	Yes	Yes	Yes	Yes
Investments to upgrade high risk locations	Yes	Yes	Yes	Yes
Policies & investment in urban public transport	No	Yes	Yes	Yes

	Myanmar	Singapore	Thailand	Viet Nam
Audits or star rating required for new road				
infrastructure	Yes	Yes	Partial	Yes
Design standards for the safety of pedestrians /				
cyclists	Yes	Yes	Partial	Partial
Inspections / star rating of existing roads	Yes	Yes	Yes	Yes
Investments to upgrade high risk locations	Yes	No	Yes	Yes
Policies & investment in urban public transport	Yes	Yes	Yes	Yes

	Lao
Audits or star rating required for new road infrastructure	Partial
Design standards for the safety of pedestrians / cyclists	Partial
Inspections / star rating of existing roads	No
Investments to upgrade high risk locations	Yes
Policies & investment in urban public transport	No

SAFER VEHICLES	Cambodia	Philippines	Indonesia	Malaysia
Total registered vehicles for 2016	3 751 715	9 251 565	128 398 594	27 613 120
Cars and 4-wheeled light vehicles	97 239	3 434 329	_	13 123 638
Motorized 2- and 3-wheelers	2 714 193	5 329 770	_	12 677 041
Heavy trucks	57 321	407 357	_	1 191 310
Buses	5 972	29 794	_	59 977
Other	876 990	50 315	_	561 154
Vehicle standards applied (UNECE WP.29)				
Frontal impact standard	No	No	No	Yes
Electronic stability control	No	No	No	Yes
Pedestrian protection	No	No	No	Yes
Motorcycle anti-lock braking system	No	No	No	No

	Myanmar	Singapore	Thailand	Viet Nam	Lao
Total registered vehicles for 2016	6 381 136	933 534	37 338 139	50 666 855	1 850 020
Cars and 4-wheeled light vehicles	516 707	727 533	15 003 774	3 033 527	370 043
Motorized 2- and 3-wheelers	5 391 505	142 439	20 497 296	47 131 928	1 422 869
Heavy trucks	59 680	45 224	1 055 717	_	52 443
Buses	28 383	18 338	157 799	_	4 665
Other	384 861	0	623 553	501 400	
Vehicle standards applied (UNECE WP.29)					
Frontal impact standard	No	No	No	No	No
Electronic stability control	No	No	No a	No	No
Pedestrian protection	No	No	Yes	No	No
Motorcycle anti-lock braking system	No	No	No	No	No

POST-CRASH CARE	Cambodia	Philippines	Indonesia	Malaysia
	National, multiple			
National emergency care access number	numbers	National, single number	Partial coverage	National, single number
Trauma registry	National	National	None	None
Formal certification for prehospital providers	No	No	Yes	Yes
National assessment of emergency care systems	No	No	No	No

	Myanmar	Singapore	Thailand	Viet Nam	Lao
	National, multiple	National, single	National, single		
National emergency care access number	numbers	number	number	Partial coverage	Partial coverage
Trauma registry	National	National	Some facilities	National	None
Formal certification for prehospital providers	No	Yes	Yes	No	Yes
National assessment of emergency care systems	No	No	Yes	No	No

DATA	Cambodia	Philippines	Indonesia	Malaysia
Reported road traffic fatalities (2016)	1 852 a (80% M, 20% F)	10 012 a (81% M, 19% F)	31 282 a (76% M, 22% F)	7 152 a (87% M, 13% F)
	2 803 (95% CI 2 381 - 3		31 726 (95% CI 27 277 - 36	
WHO estimated road traffic fatalities (2016)	226)	12 690	176)	7 374 (95% CI 6 482 - 8 266)
WHO estimated rate per 100 000 population				
(2016)	17.8	12.3	12.2	23.6
		a Philippine Statistical	a IRSMS Korlantas Polri.	a Traffic Investigations and
	a Road Crash and Victim	Authority, Civil Registration	Died within 30 days of	Enforcement Department,
	Information System	and Vital Statistics.	crash	The Royal Malaysia Police
	(RCVIS). Died within 30	Unlimited time period		(RMP). Died within 30 days
	days of crash	following crash		of crash

	Myanmar	Singapore	Thailand	Viet Nam	Lao
Reported road traffic	4 887 b (82% M, 18%	141 a (73% M, 27%			1 086¥ (86% M, 14%
fatalities (2016)	F)	F)	21 745 b (79% M, 21% F)	8 417 a	F)
WHO estimated road	10 540 (95% CI 8 860 -		22 491 (95% CI 20 265 - 24	24 970 (95% CI 21 576 - 28	1 120 (95% CI 946 -
traffic fatalities (2016)	12 219)	155	717)	363)	1 294)
WHO estimated rate per					
100 000 population (2016)	19.9	2.8	32.7	26.4	16.6
		Singapore Police	a Thailand launched an ECO-		
		Force. Died within	CAR program with tax		
		30 days of crash	incentives to cars with ESC but		
			is not mandatory for all cars b	a Report of Road Safety	
			Data Integration: (1) Death	Performance Review of Viet	
			registration validated with	Nam, The United Nations	
			Medical Certification of Cause	Economic and Social	
			of Death from hospitals; (2)	Commission for Asia	
	a Data available only		Royal Thai Police; (3) Road	(UNESCAP) and the Pacific	Department of
	for 2015 b Traffic		Accident Victims Protection	and Ministry of Transport of	Traffic Police. Died
	Police. Died within 30		Company Limited. Unlimited	Viet Nam (MOT). Died within	within 30 days of
	days of crash		time period following crash	7 days of crash	crash

SAFER ROAD USERS	Cambodia	Philippines	Indonesia	Malaysia
National speed limit law	Yes	Yes	Yes	Yesb
Max urban speed limit	40 km/h	40 km/h	50 km/h	90 km/h
Max rural speed limit	90 km/h	80 km/h	80 km/h	90 km/h
Max motorway speed limit	100 km/h	No	100 km/h	110 km/h
Local authorities can modify limits	No	Yes	Yes	Yes
Enforcement	5	5	8	6
Predominant type of enforcement Manual National drink-				
driving law	Manual	Manual	Manual	Manual
National drink-driving law	Yes	Yes	Yes b	Yes
BAC limit – general population	< 0.05 g/dl	< 0.05 g/dl	-	≤ 0.08 g/dl
BAC limit – young or novice drivers	< 0.05 g/dl	< 0.05 g/dl	-	≤ 0.08 g/dl
Random breath testing carried out	Yes	Yes b	Yes	Yes c
Testing carried out in case of fatal crash	No	Some drivers tested	All drivers tested	All drivers tested
Enforcement	5	4	9	4
% road traffic deaths involving alcohol	13% b	_	<u> </u>	<1% d
National motorcycle helmet law	Yes	Yes	Yes	Yes
Applies to drivers and passengers	Yes	Yes	Yes	Yes
Helmet fastening required	No	No	No	Yes
Helmet standard referred to and/or specified	Yes	Yes	Yes	Yes
Children passengers on motorcycles	Not restricted	Not restricted c	Not restricted	Not restricted
Enforcement	6	5	9	8
	70% - 43% Drivers c, 30% - 13%	87% Drivers d, 51% All riders d		
Helmet wearing rate	Passengers c	National seat-belt law Yes	71% All riders c	91% Drivers e, 87% Passengers e
National seat-belt law	Yes	Yes	Yes	Yes
Applies to front and rear seat occupants	No d	Yes	No	No
Enforcement	7	6	8	4
Seat-belt wearing rate	_	80% Drivers e	69% All occupants c	74% Front seats f, 10% Rear seats f
National child restraint law	Yes e	No	No	No
Children seated in front seat	Prohibited under 10 yrs f	Prohibited under 6 yrs d	_	Not restricted
Child restraint required	Up to 4 yrs	_	_	_
Child restraint standard referred to and/or specified	No	_	_	_
Enforcement	1	_	_	_
% children using child restraints	_	_	_	_
National law on mobile phone use while driving	Yes	Yes	Yes	Yes
Ban on hand-held mobile phone use	Yes	Yes	Yes	Yes

	Myanmar	Singaporo	Thailand	Viot Nam	120
National speed limit law	Myanmar	Singapore		Viet Nam	Lao Vas
National speed limit law	Yes	Yes 70 Love the least	Yes	Yes	Yes
Max urban speed limit	48 km/h	70 km/h b	80 km/h	60 km/h	40 km/h
Max rural speed limit	80 km/h	— c	90 km/h	90 km/h	90 km/h
Max motorway speed limit	No	90 km/h	120 km/h	120 km/h	
Local authorities can modify limits	No	No	No	No	No
Enforcement	6	8	5	7	5
Predominant type of enforcement Manual National					
drink-driving law	Automated	Manual and automated	Manual	Manual and automated	Manual
National drink-driving law	Yes c	Yes	Yes	Yes	Yes
BAC limit – general population	_	≤ 0.08 g/dl	≤ 0.05 g/dl	0.00 - 0.05 g/dl b	≤ 0.05 g/dl
BAC limit – young or novice drivers	_	≤ 0.08 g/dl	≤ 0.02 g/dl	0.00 - 0.05 g/dl b	≤ 0.05 g/dl
Random breath testing carried out	Yes	Yes d	Yes c	Yes	Yes
Testing carried out in case of fatal crash	Some drivers tested	All drivers tested	Some drivers tested	Some drivers tested	No
Enforcement	6	8	6	8	3
% road traffic deaths involving alcohol	21% d	6% e	14% d	_	
National motorcycle helmet law	Yes	Yes	Yes	Yes	Yes
Applies to drivers and passengers	Yes	Yes	Yes	Yes	Yes
Helmet fastening required	Yes	Yes	Yes	Yes	No
Helmet standard referred to and/or specified	No	Yes	Yes	Yes	No
Children passengers on motorcycles	Prohibited e	Prohibited under 10 yrs	Not restricted	Not restricted	Not restricted
Enforcement	6	9	6	8	7
	32% Drivers d, 27%		51% Drivers e, 20%	81% Drivers c, 60%	
Helmet wearing rate	Passengers d	_	Passengers e	Passengers c	
National seat-belt law	Yes	Yes	Yes	Yes	Yes
Applies to front and rear seat occupants	Yes	Yes	Yes	No	No
Enforcement	7	8	6	6	2
			58% Drivers f, 40% Front		
Seat-belt wearing rate	7% Drivers d	_	seats f	_	
National child restraint law	No	Yes	No	No	Yes
Children seated in front seat	Not restricted	Allowed in a child restraint	Not restricted	Not restricted	Not restricted
Child restraint required	_	Up to 135 cm	_	_	Yes
Child restraint standard referred to and/or specified	_	Yes	_	_	No
Enforcement	_	8	_	_	1
% children using child restraints	_	_	_	_	_
National law on mobile phone use while driving	No	Yes	Yes	Yes	Yes
Ran on hand-held mobile phone use	_	Vac	Voc	Voc	Vac



Malaysian Institute of Road Safety Research Lot 125 – 135, Jalan TKS 1 Taman Kajang Sentral 43000 Kajang Selangor, Malaysia

Tel: +603 8924 9200 Fax: +603 8733 2005 Site: http://www.miros.gov.my

THANK YOU